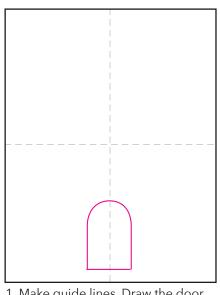
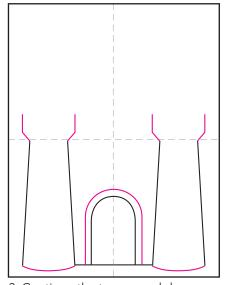
Draw a Midieval Castle



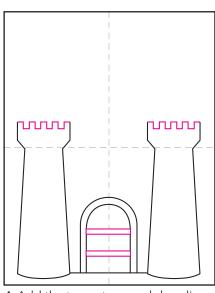


1. Make guide lines. Draw the door.

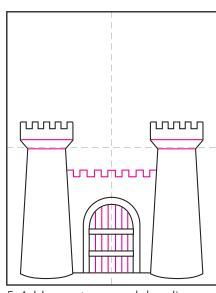
2. Start the towers.



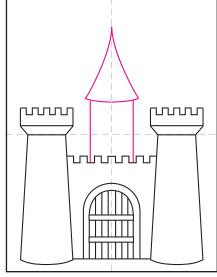
3. Continue the towers and door.




4. Add the tower tops and door lines.




5. Add more tower and door lines.



6. Draw the center tower.



7. Draw the windows and flag.



8. Add the background mountains.